

Replacement Parts

Specifications and technical data are subject to change without notice.

Numbers listed in () parentheses are metric equivalents in millimeters rounded to the nearest whole number.

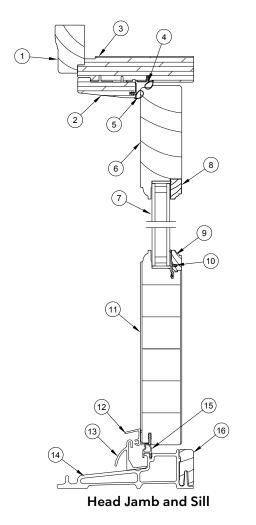
Suggested fasteners are not included and must be ordered separately.

Illustrations are not to scale.

Ultimate Wood Inswing French Door Arch Top

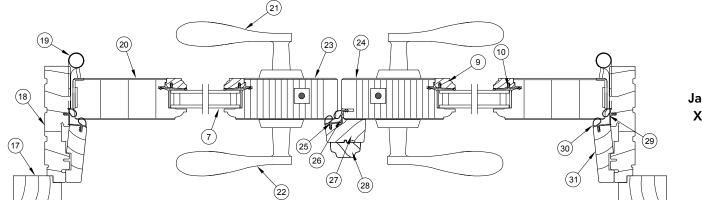
Product History	2
Part Identification – Operator XX L	
Installation Parts	
Traditional Handle	
Contemporary Handle	
Handle - Keyed Cylinder	
Handle Set - Discontinued No Availability (NA)	
Hinge Handing Location	
Hinges	
Hinges - Discontinued No Availability (NA)	
Locking Hardware	
Miscellaneous Parts	
Miscellaneous Parts - Discontinued No Availability (NA)	
Aluminum Parts	
Fiberglass Parts	
Fiberglass Parts - Discontinued No Availability (NA)	
Vinyl Parts	35
Vinyl Parts - Discontinued Limited Availability (LA)	
Vinyl Parts - Discontinued No Availability (NA)	
Wood Parts	
Wood Parts - Discontinued No Availability (NA)	
Weather Strip	
Weather Strip - Discontinued Limited Availability (LA)	
Weather Strip - Discontinued No Availability (NA)	
Panel Replacement	
Combination Door - Wood Parts	
Combination Door - Vinyl Parts	
Combination Door Parts - Discontinued Limited Availability (LA)	
Combination Door Parts - Discontinued No Availability (NA)	

Produced	Unit Type	Features and Changes
1991	Ultimate Wood Inswing French Door Arch Top	Unit features 3/4" interior glazed insulating glass, 4 9/16" jambs, multi-point hardware with solid brass handles and hinges, beige Lexan sill and beige external component parts. One panel doors feature 32 3/32" frame radius, two panel doors feature 63 5/8" frame radius. Units available in CN 6-8, CN 7-0 and CN 8-0 heights. All bottom rails 8 1/8". Pine interior trim and plinth blocks standard. Inswing unit features 4 9/16" or 6 9/16" one piece frame (extended to the exterior).
		Exterior factory finish available.
1000	1.11.1 · · · · · · · · · · · · · · · · ·	Combination introduced featuring interchangeable screen and storm inserts and complete brass hardware.
1992	Ultimate Wood Inswing French Door Arch Top	Simulated divided lite option introduced.
1993	Ultimate Wood Inswing French Door Arch Top	Optional oak interior trim and plinth blocks introduced.
1994	Ultimate Wood Inswing French Door Arch Top	Beige Lexan sill changed to beige composite sill.
2000	Ultimate Wood Inswing French Door Arch Top	9/25/2000: Redesign to match current rectangle Inswing and Outswing door designs. Combination redesign.
2002	Ultimate Wood Inswing French Door Arch Top	8/0 height decreases by 2 1/2 inches.
2003	Ultimate Wood Inswing French Door Arch Top	 3/31/2003: Satin Taupe (TP) hardware replaces Brass as standard hardware. Standard door now includes hardware (no lock, no bore now an option). Strikes for Satin Taupe, Brushed Chrome, Polished Chrome and White are Stainless Steel. 7/2003: Ultimate French Door Arch Top introduced. Change in Rough Opening radius for one panel doors to 40 1/2" and for two panel doors to 72 1/2". Added radius SDL.
2004	Ultimate Wood Inswing French Door Arch Top	1/2004: Added Oil Rubbed Bronze and Satin Chrome to available hardware finishes. 4/12/2004: Satin Nickel hardware finish introduced. Polished chrome finish hardware is retired.
2005	Ultimate Wood Inswing French Door Arch Top	Arch Top Doors become Ultimate Arch Top Doors. Inswing sills upgraded for water infiltration introduced optional bronze ultrex sill with black weatherstrip. 6/15/2005: Changed jamb leaf on adjustable hinge to closed knuckle design. 6/27/2005: Introduced Brass PVD and Satin Nickel PVD finishes to French door handles, adjustable hinges, and other miscellaneous parts.
2007	Ultimate Wood Inswing French Door Arch Top	2/20/2007: Introduced raised and flat panels as a standard option for Marvin French Doors and Commercial Doors. Introduced new Ultimate Swinging Screen along with an optional Storm Plus Insert.
2009	Ultimate Wood Inswing French Door Arch Top	3/23/2009: Added LoĒ3-366 as a standard option for all products.
2011	Ultimate Wood Inswing French Door Arch Top	04/25/2011: Added LoĒ-180 as a standard option for all products. White painted interior finish option introduced for all products.
2012	All	7/30/2012: Stave Core added to our description for current finger joint/edge glue construction of door panels. Updated adjustable hinge. 10/29/2012: Interior Square Sticking/Glazing Bead option introduced. 12/17/2012: Introduced Clear Interior Finish option on all products.
2013	Ultimate Wood Inswing French Door Arch Top	4/29/2013: Introduced interior stain options. Stain colors are Wheat, Honey, Leather, Hazelnut, Cabernet and Espresso. 12/16/2013: Added SN PVD Butt Hinge option.
2014	Ultimate Wood Inswing French Door Arch Top	2/24/2014: Introduced two Pearlescent clad colors – Bright Silver and Copper. Discontinued two clad colors – Sherwood Green and Cobalt Blue. Removed screen information and added new chapter for screen to manual. 10/27/2014: Introduced Ogee as the new default for interior profiles.
2016	Ultimate Wood Inswing French Door Arch Top	06/27/2016 Introduced Matte Black as a standard hardware color 10/31/2016: Introduced 9–0 Call No heights. Obsolescence of the wood species Cedro Macho for all products.



- 1. Head Jamb Brick Mould Casing
- 2. Head Jamb Parting Stop, W6554
- 3. Head Jamb
- 4. Head Jamb Weather Strip, V796
- 5. Head Jamb Parting Stop Weather Strip, V796
- 6. Top Rail
- 7. Insulated Glass
- 8. Top Rail Glazing Bead
- 9. Glazing Bead Cap
- 10. Vinyl Glazing Bead
- 11. Bottom Rail
- 12. Panel Drip, V940
- 13. Hydro Optimizer, A1251
- 14. Sill
- 15. Sill Weather Strip, V794
- 16. Sill Liner, W2528

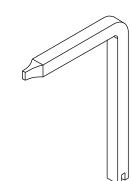
- 17. Side Jamb Brick Mould Casing
- 18. Side Jamb
- 19. Adjustable Hinge
- 20. Stile
- 21. Interior Handle Assembly
- 22. Exterior Handle Assembly
- 23. Active Panel Locking Stile
- 24. Inactive Panel Locking Stile
- 25. Astragal Weather Strip, V796
- 26. Stile Weather Strip, V780
- 27. Astragal, W1455
- 28. Astragal Cover, W7554
- 29. Side Jamb Weather Strip, V796
- 30. Side Jamb Parting Stop Weather Strip, V796
- 31. Side Jamb Parting Stop, W6535



Jamb XX L

Construction Handle

PN 10830451



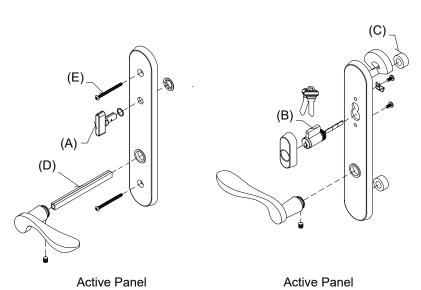
Handle Assembly, Active, Keyed

Mortise Lock and Multi-Point Lock Systems (Schlage "C" Keyway)

Includes:

- 1 Interior lever with spindle, escutcheon plate and hardware
- 1 Exterior lever with escutcheon plate and hardware
- 1 Thumb turn with hardware (A)
- 1 Keyed cylinder with housing and hardware, includes 2 keys (B)
- 1 Exterior escutcheon plate gasket
- 2 Lug Seal (C)
- 1 Two piece spindle, 4.35" w/1 3/4" panel (D)
- 2 $#10-32 \times 2 1/8"$ Phillips oval head machine screws (w/1 3/4" Panel) (E)

Handle Assembly - 1 3/4 Panel			
Color	PN		
Satin Taupe	10830304		
Antique Brass	10830306		
White	10830310		
Satin Chrome	10830302		
Oil Rubbed Bronze	10148111		
Oil Rubbed Bronze PVD	10830300		
Brass PVD	10830324		
Satin Nickel PVD	10830421		
Dark Bronze	10830330		
Polished Chrome	10830308		
Matte Black	10830450		



Interior

Exterior

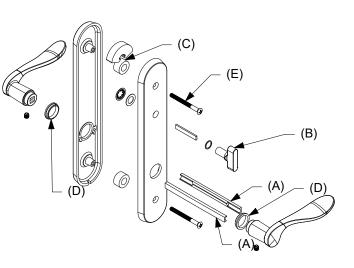
Handle Assembly, Active, Non-Keyed

Mortise Lock and Multi-Point Lock Systems (Schlage "C" Keyway)

Includes:

- 2 Levers
- 2 Lever bushings (D)
- 2 Lug seals (C)
- 1 Interior escutcheon
- 1 Exterior escutcheon
- 1 Thumb turn with actuator/tail piece (B)
- 1 Two piece spindle, 4.35" w/1 3/4" panel (A)
- 2 #10-32 x 2 1/8" Phillips oval head machine screws (w/1 3/4" Panel) (E)
- 2 Set screws
- 1 Allen wrench
- 1 Installation instruction

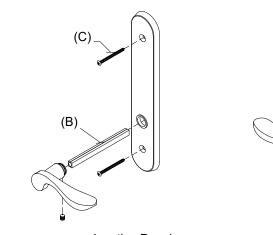
Handle Assembly - 1 3/4 Panel			
Color	PN		
Satin Taupe	10830514		
Antique Brass	10830520		
White	10830516		
Satin Chrome	10830513		
Oil Rubbed Bronze	10830512		
Oil Rubbed Bronze PVD	10830510		
Brass PVD	10830517		
Satin Nickel PVD	10830521		
Dark Bronze	10830518		
Polished Chrome	10830515		
Matte Black	10830519		



Traditional Handle

Satin Taupe

Antique Brass	10830312
White	10830316
Satin Chrome	10830320
Oil Rubbed Bronze	10148154
Oil Rubbed Bronze PVD	10830322
Brass PVD	10830326
Satin Nickel PVD	10830422
Dark Bronze	10830328
Polished Chrome	10830314
Matte Black	10148157



Inactive Panel Interior Inactive Panel Exterior

0

Q

(A)

Handle Assembly, Inactive/Dummy

Includes:

- 1 Interior lever with spindle, escutcheon plate and hardware
- 1 Exterior lever with escutcheon plate and hardware
- 1 Exterior escutcheon plate gasket

Handle Assembly - 1 3/4 Panel

1 - Exterior escutcheon plate

Color

- 2 Lug seals (A)
- 1 Two piece spindle, 4.35" (w/1 3/4" panel) (B)
- $2 #10-32 \times 2 \frac{1}{8}$ " Phillips oval head machine screws (w/1 3/4" Panel) (C)

ΡN

10830318

Traditional Handle

2021-06-28

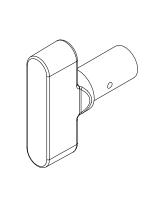
Thumb Turn, Traditional

For Keyed Handle

Includes:

Thumb Turn Washer Thumb Turn Push Nut

No Tail Piece/Actuator (for keyed handle)		
Color	PN	
Antique Brass	10148483	
Satin Chrome	10148482	
Oil Rubbed Bronze	10148481	
Oil Rubbed Bronze PVD	10148485	
Polished Chrome	10148488	
Brass PVD	10148484	
Satin Nickel PVD	10148487	
Satin Taupe	10148486	
Dark Bronze	10148479	
White	10148489	
Matte Black	10148480	



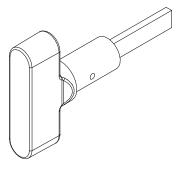
Thumb Turn, Traditional with Actuator/Tail Piece

For Non-Keyed Handle

Includes:

Actuator/Tailpiece Thumb Turn Washer Thumb Turn Push Nut

With Tail Piece/Actuator (for non-keyed handle)		
Color	PN	
Antique Brass	10148495	
Satin Chrome	10148494	
Oil Rubbed Bronze	10148493	
Oil Rubbed Bronze PVD	10148497	
Polished Chrome	10148500	
Brass PVD	10148496	
Satin Nickel PVD	10148499	
Satin Taupe	10148498	
Dark Bronze	10148491	
White	10148501	
Matte Black	10148492	



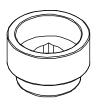
#10–32 x 2 1/8" Phillips Oval Head Machine Screw

Color	PN
Satin Taupe	11800616
Antique Brass	00143038
White	00143036
Satin Chrome	10840031
Oil Rubbed Bronze	10840032
Oil Rubbed Bronze PVD	11800160
Brass PVD	11800615
Satin Nickel PVD	11800190
Dark Bronze	11800654
Matte Black	11800181

E Management

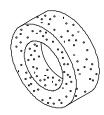
Handle Extensions

3/4" Handle Extension (Requires 3/4" Spindle Extension)		3/8" Handle Extension (Requires 3/8" Spindle Extension)		
Color	PN		Color	PN
Satin Taupe	10833060		Satin Taupe	10833049
Antique Brass	10833057		Antique Brass	10833046
White	10833063		White	10833052
Satin Chrome	10833056		Satin Chrome	10833045
Oil Rubbed Bronze	10833038		Oil Rubbed Bronze	10833044
Oil Rubbed Bronze PVD	10833059	(Oil Rubbed Bronze PVD	10833048
Brass PVD	10833058		Brass PVD	10833047
Satin Nickel PVD	10830139		Satin Nickel PVD	10833050
Dark Bronze	10833054		Dark Bronze	10833042
Polished Chrome	10833062		Polished Chrome	10833051
Matte Black	10833055		Matte Black	10833043



Lug Seal





Lever Bushing

Color	PN
Clear	02062201
Gray	10148448
Gold	10148447
Natural	02062202
Black	10148020



Spindle (Ashland and Truth)

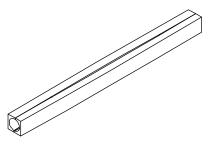
Includes:

1 - 2 piece spindle

2 - Set screws

NOTE: The 5 1/16" spindle is primarily used for 1 3/4" doors with the 3/4" lever extension.

Size	PN
4 3/8"	18900392
5 1/16"	18900393

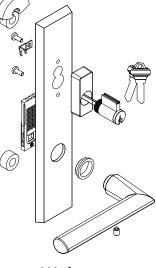


Contemporary Handle, Exterior, Active, Keyed

Includes:

- 1 Handle
- 1 Exterior escutcheon with bushing
- 1 Keyed cylinder, includes 2 keys
- 2 Lug seals
- 1 Spring cartridge
- 1 Set screw
- 1 Installation instruction
- 1 Hex wrench

LH Inswing Panel uses LH PN RH Inswing Panel uses RH PN			
Color	LH PN	RH PN	
Matte Black	11870120	11870112	
Satin Nickel PVD	11870122	11870114	
Oil Rubbed Bronze PVD	11870124	11870116	
Dark Bronze	11870126	11870118	



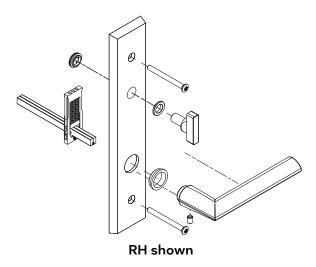
LH shown

Contemporary Handle, Interior, Active, Keyed

Includes:

- 1 Handle
- 1 Interior escutcheon with bushings
- 1 Spring cartridge
- 1 Thumb turn
- 2 Machine screws, 2 1/4" Doors
- 2 Machine screws, 1 3/4" Doors
- 1 Split spindle, 2 1/4" Doors
- 1 Split spindle, 1 3/4" Doors
- 1 Set screw
- 1 Installation instruction
- 1 Hex wrench

LH Inswing Panel uses RH PN RH Inswing Panel uses LH PN				
Color	LH PN	RH PN		
Matte Black	11870104	11870097		
Satin Nickel PVD	11870106	11870098		
Oil Rubbed Bronze PVD	11870108	11870100		
Dark Bronze	11870110	11870102		

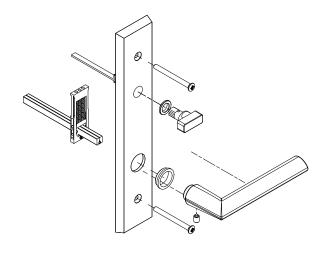


Contemporary Handle, Interior, Active, Non-Keyed

Includes:

- 1 Handle
- 1 Interior escutcheon with bushings
- 1 Spring cartridge
- 1 Thumb turn
- 2 Machine screws, 2 1/4" Doors
- 2 Machine screws, 1 3/4" Doors
- 1 Split spindle, 2 1/4" Doors
- 1 Split spindle, 1 3/4" Doors
- 1 Set screw
- 1 Installation instruction
- 1 Hex wrench

LH Inswing Panel uses RH PN RH Inswing Panel uses LH PN				
Color	LH PN	RH PN		
Matte Black	11870136	11870128		
Satin Nickel PVD	11870138	11870130		
Oil Rubbed Bronze PVD	11870139	11870132		
Dark Bronze	11870143	11870133		



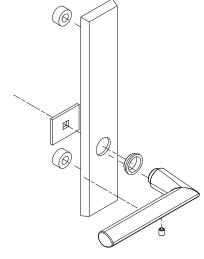
RH shown

Contemporary Handle, Exterior, Non-Keyed, Inactive/Dummy

Includes:

- 1 Handle
- 1 Exterior escutcheon with bushings
- 2 Lug seals
- 1 Fixing plate
- 1 Set screw
- 1 Installation instruction
- 1 Hex wrench

LH Inswing Panel uses LH PN RH Inswing Panel uses RH PN				
Color	LH PN	RH PN		
Matte Black	11870153	11870145		
Satin Nickel PVD	11870154	11870146		
Oil Rubbed Bronze PVD	11870156	11870148		
Dark Bronze	11870158	11870149		



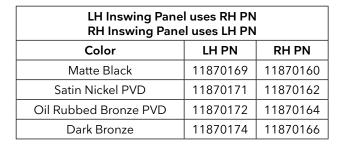
LH shown

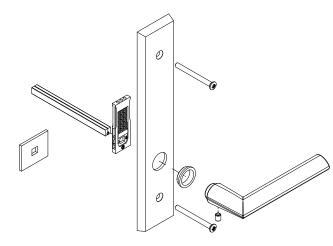
Contemporary Handle, Interior, Inactive/Dummy

Includes:

- 1 Handle
- 1 Escutcheon with bushing
- 1 Dummy fixing plate
- 1 Spring cartridge
- 2 Machine screws, 2 1/4" Doors
- 2 Machine screws, 1 3/4" Doors
- 1 Split spindle, 2 1/4" Doors
- 1 Split spindle, 1 3/4" Doors

- 1 Set screw
- 1 Installation instruction
- 1 Hex wrench





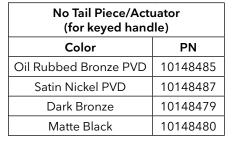
RH shown

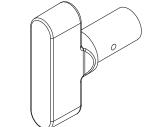
Thumb Turn, Contemporary

For Keyed Handle

Includes:

Thumb Turn Washer Thumb Turn Push Nut





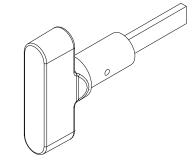
Thumb Turn, Contemporary with Actuator/Tail Piece

For Non-Keyed Handle

Includes:

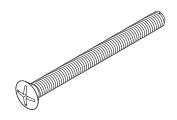
Actuator/Tailpiece Thumb Turn Washer Thumb Turn Push Nut

With Tail Piece/Actuator (for non-keyed handle)				
Color	PN			
Oil Rubbed Bronze PVD	10148497			
Satin Nickel PVD	10148499			
Dark Bronze	10148491			
Matte Black	10148492			



M5 x 55mm Oval Head Machine Screw

Color	PN
Satin Taupe	10148400
Oil Rubbed Bronze PVD	10148402
Satin Nickel PVD	10148403
Dark Bronze	10148404
Matte Black	10148440



Handle Extension

3/4" Handle Extension (Requires 3/4" Spindle Extension)				
Color PN				
Satin Taupe	10148419			
Oil Rubbed Bronze PVD 1014842				
Satin Nickel PVD 10148422				
Dark Bronze 1014842				
Matte Black	10148445			

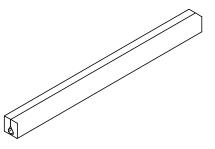
Spindle (Hoppe)

Includes:

1 - 2 piece spindle

2 - Set screws

Size	PN
4 3/4"	10148414
5 1/2"	10148415



Gasket Post, Lug Seal





Gasket, Top Backplate





Lever Bushing, Contemporary

Color	PN
Gray	10148448
Natural	02062202
Black	10148020



Keyed Cylinder, Lock

(Schlage "C" Keyway) For service replacement only.

Includes:

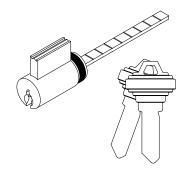
2 - Keys

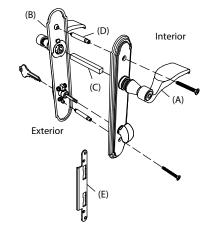
NOTE: For Keyed Alike orders, use program C87P2

Polished Chrome, White, Satin Nickel PVD, Matte Black use Chrome Face

Satin Taupe, Antique Brass, Satin Chrome, Oil Rubbed Bronze, Oil Rubbed Bronze PVD, Brass PVD, Dark Bronze use Brass Face

Color	PN
Brass Face	10830211
Chrome Face	10830208





Multi-Point Handle, Active, Solid Brass -Pre 2000 (Essve)

No longer available. Current handle can be used by turning it upside down.

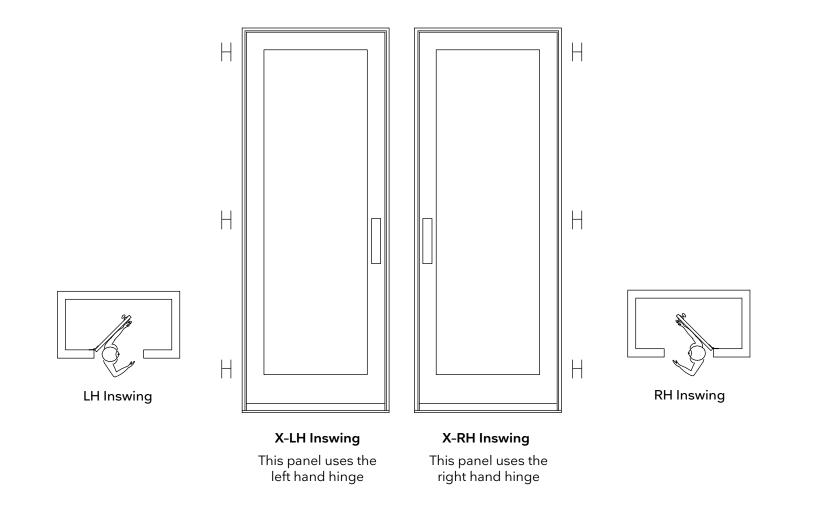
Multi-Point Handle, Inactive, Solid Brass - Pre 2000 (Essve) No longer available. Current handle can

(D)

(A)

be used by turning it upside down.

NOTE: Always view units from the exterior for handing. H=Hinge location



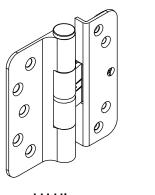
Hinge Kit, Adjustable

Includes:

- 1 Adjustable hinge
- 1 #10 x 2 1/2" Phillips flat head wood screws (jamb)
- 5 #10 x 3/4" Phillips flat head wood screws (jamb, stationary stile)
- 4 #8 x 1 1/2" Phillips flat head wood screws (panel)

NOTE: Hinge part number includes the color matched screws, If you need to order the screws separately, they are listed below.

Adjustable Hinge Package - C	Matching		
Hinge Color	LH PN	RH PN	Screw Color
Satin Taupe (TP)	02101216	02101227	TP
Goldtone (GT)	02101213	02101224	GT
Silver Frost (SF)	02101218	02101229	Stainless Steel
Dark Bronze (DKBZ)	02101217	02101228	DKBZ
Antique Brass (AB)	02101210	02101221	DKBZ
White (WH)	02101214	02101225	WH
Satin Chrome (SC)	02101212	02101223	Stainless Steel
Oil Rubbed Bronze (ORBZ)	02101219	02101230	DKBZ
Oil Rubbed Bronze PVD (ORBZ)	02101211	02101222	DKBZ
Brass PVD (BS)	02101215	02101226	BS PVD
Satin Nickel (SN) PVD	02101220	02101231	Stainless Steel
Polished Chrome (PC)	02101234	02101235	Stainless Steel
Matte Black (MBK)	02101236	02101237	MBK



LH Hinge

RH Hinge

 \mathcal{O}

0

 \mathcal{O}

 \mathcal{O}

Ø

0'

٢

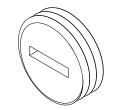
 \mathcal{O}

Ø

Individual Saraw Description	Color and Part Number							
Individual Screw Description	TP	GT	WH	DKBZ	BS PVD	Stainless Steel	Chrome	MBK
#8 x 1 1/2" Phillips flat head wood screws (panel). 4 - per hinge.	11865177	11865172	11865173	02058013	11865176	11865175		11865178
#10 x 3/4" Phillips flat head wood screws (jamb) (stationary stile). 5 -per hinge.	11800674	11800670	11800671	11800669	11800673		11800672	11800677
#10 x 2 1/2" Phillips flat head wood screws (jamb). 1 - per hinge.								
NOTE: Part numbers for these screws are sold in packages of 4 screws and includes 1 - 5/32" Allen wrench. (Long Hinge Screw Package)	11800653	11800632	11800637	11800644	10148185	11800639		11800696

Adjustment Cover, Adjustable Hinge





Hinges

4" Butt Hinge

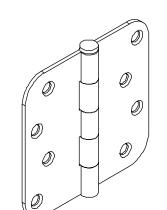
NRP=Non Removable Pin

Includes:

- 1 4" Hinge
- 7 #9 x 1" Phillips flat head wood screws
- 1 #10 x 2 1/2" Phillips flat head wood screw (frame)

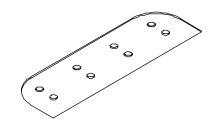
Hinge Color	PN
Brass	02101140
Satin Nickel PVD	02100599
Stainless Steel	11809005

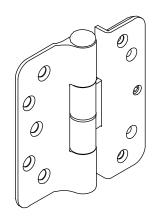
Screw Color	PN
#9 x 1" BS	11213824
#10 x 2 1/2" BS PVD	11800679



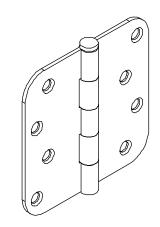
4" Butt Hinge Shim



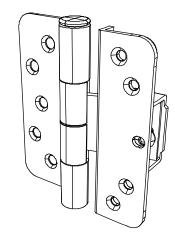




Hinge, Adjustable, Pre 2012 No longer available. NOTE: The current adjustable hinge kit may be used. If using the current hinge, all hinges on the panel must be changed.



Butt Hinge, Inswing Doors No longer available.



Hinge, Adjustable, 2000-2005 No longer available.

NOTE: The current adjustable hinge kit may be used. If using the current hinge, all hinges on the panel must be changed.

Screw Description		
Available fasteners: #10 x 1" Phillips frat head wood screws. Quantity of 5 needed per hinge		
Hinge Color	Screw Color	PN
Satin Taupe	Satin Taupe	05580145
Goldtone	Goldtone	11800606
Satin Frost	Stainless Steel	11800605
Dark Bronze	Dark Bronze	02050526
Antique Brass	Dark Bronze	02050526
White	White	11800603
Satin Chrome	Stainless Steel	11800605
Oil Rubbed Bronze	Dark Bronze	02050526
Oil Rubbed Bronze PVD	Dark Bronze	02050526
Brass PVD	Brass PVD	11800600
Satin Nickel PVD	Stainless Steel	11800605
Polished Chrome	Stainless Steel	11800605

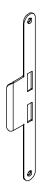
Strike Plate, Jamb Mortise Lock or Multi-Point Lock

Std on 1 panel operator

Includes:

- 1 Jamb strike plate
- 2 #8 x 1" Brass Phillips flat head wood screws*

Color	PN
Stainless Steel	05700300
Antique Brass	05700301
Oil Rubbed Bronze PVD	05700302
Brass PVD	10148177



Strike Plate, Inactive Panel

Std on 2 panel operator

Includes:

1 - Jamb strike plate

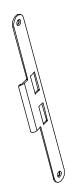
2 - #8 x 1" Brass Phillips flat head wood screws*

Color	PN
Stainless Steel	05700303
Antique Brass	05700304
Oil Rubbed Bronze PVD	05700305
Brass PVD	10148178

Color	PN
Stainless Steel	05700306
Antique Brass	05700307
Oil Rubbed Bronze PVD	05700308
Brass PVD	10148179

Includes:

1 - Cover plate



ocking Hardware

*Stainless Steel - 11800645, Dark Bronze -11800652, Brass PVD - 11800536

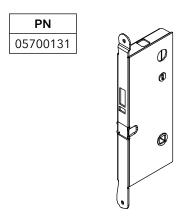
Note: Dark Bronze screws are used with Antique Brass and Oil Rubbed Bronze PVD

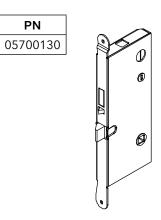
Cover Plate Mortise Lock or Multi-Point Lock Active Mortise Lock or Multi-Point Lock

2 - #8 x 1" Brass Phillips flat head wood screws*

Mortise Lock, Inactive Panel Multi-Point Lock

(head/foot shoot bolts)



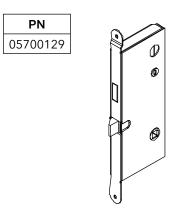


Mortise Lock, Active Multi-Point Lock

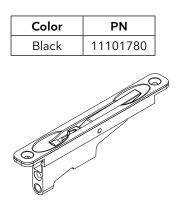
(latch, dead bolt and head/foot shoot bolts)

Mortise Lock, Active Single Point

(Latch and dead bolt only)



Head or Foot Flush Bolt, Inactive Panel



Cover Plate for Flush Bolt

Includes:

1 - Cover plate

2 - #8 x 1" screws

Color	PN
Aluminum	11860402



Locking Rod Assembly, Top for Multi-Point

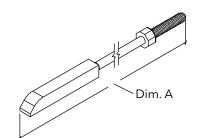
Solid stainless steel rod with 1/4" - 20 threads

Usage dates:

3/02 to present (Amerock) 8/0 height see history 5/10/90 to present (Amerock) 6/5, 6/8, & 7/0 height

NOTE: For special height give dimension A

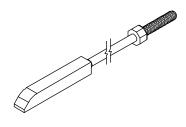
Height	Top Locking Rod Length	Color	PN
CN 6/8 ht	37 15/16"		05700176
CN 7/0 ht	41 15/16"	Stainless	05700177
CN 8/0 ht	51 7/16"	Steel	05700179
CN 9/0 ht	63 7/16"		05700191



Locking Rod Assembly, Bottom for Multi-Point Lock

Solid stainless steel rod with 1/4" - 20 threads

Height	Btm Locking Rod Length	Color	PN
CN 6/8 ht			
CN 7/0 ht	34 9/32"	Stainless	05700170
CN 8/0 ht	34 9/32	Steel	05700170
CN 9/0 ht			

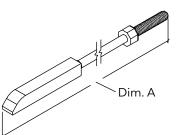


Inactive Panel Locking Rod Assembly, Top or Bottom Flush Bolt

Includes:

1 - Locking rod with end bolt

Height	Top Locking Rod Length	Color	PN
CN 6/8 ht	11"		05700180
CN 7/0 ht	11"		05700180
CN 8/0 ht	27"	Stainless Steel	05700185
CN 9/0 ht	34 9/32"		05700170
Height	Btm Locking Rod Length		PN
All heights	11 1/2"		10815178



Strike Plate Kit, Head Jamb/Sill

Includes:

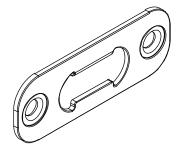
1 - Strike plate

2 - Well nuts

2 - #8-32 x 1/2" Phillips flat head Stainless Steel screws

NOTE: Well Nuts may not be used in all applications.

Color	PN
Stainless Steel	11860401



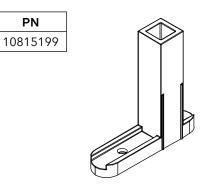
Shoot Bolt Guide

Active Panels with multi-point

Includes:

ΡN

1 - Shoot Bolt Guide 1 - #8 x 1 1/2" Phillips pan head wood screw

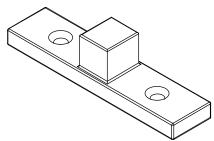


Sill Bolt, Stationary Panel

Includes:

2 - #8 x 3" Phillips flat head wood screws (11800830)

Color	PN
Zinc Die Cast	11101856



Well-Nut Threaded Insert

Color	PN
Black	10830008



_ocking Hardware

Fastener, Strike Plate, Sill and Head Jamb

#8-32 x 1/2" machine screws

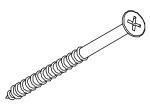
Color	PN
Stainless Steel	11800847



Installation Screw Package; Strike Plate(s) at head jamb or locking jamb

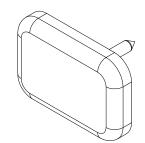
#8 x 2 1/2" flat head wood screw

Qty	Color	PN
Package of 2	Stainless Steel	11882349
	Brass PVD	11882343
	Antique Brass	11882347



Head Jamb Spacer Tack, Stationary Panel

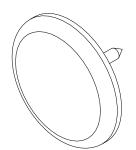




Jamb Spacer Tack, Stationary Panel

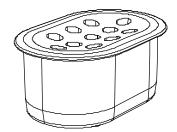
3/4" Diameter Head

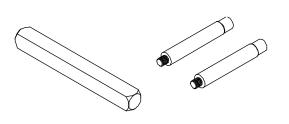


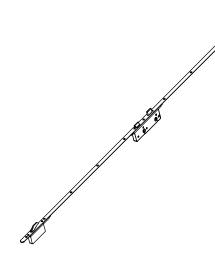


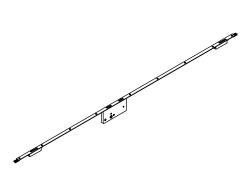
Drain Plug, Sill

Color	PN
Beige	10500253
Bronze	10500249

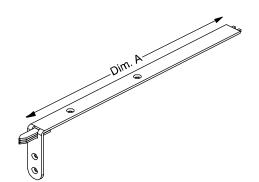




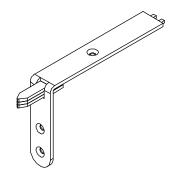


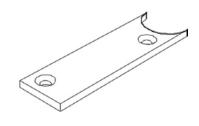


Spindle Package for Multi-Point Handle (Essve) - Pre 2000 No Longer Available Active Multi-Point Hardware Assembly (Essve) - Pre 2000 No Longer Available Inactive Multi-Point Hardware Assembly (Essve) - Pre 2000 No Longer Available

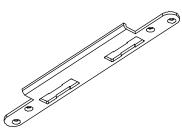


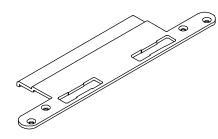
Multi-Point Top Corner Drive (Essve) Pre 2000 No Longer Available

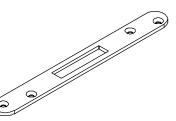




Multi-Point Bottom Corner Drive (Essve) Pre 2000 No Longer Available Corner Drive Filler, Multi-Point Lock (Essve) Pre 2000 No Longer Available



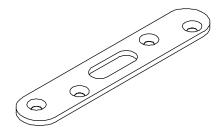




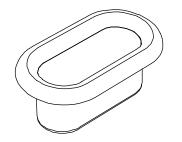
Jamb Strike, Center, Solid Brass; Multi-Point Lock (Essve) - Pre 2000

No longer available.

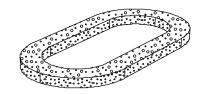
Jamb Strike, Center, Extended, Solid Brass; Multi-Point Lock (Essve) - Pre 2000 No longer available. Jamb Strike, Top or Bottom, Solid Brass; Multi-Point Lock (Essve) - Pre 2000 No longer available.



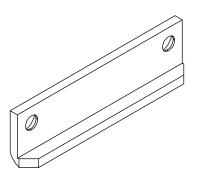
Strike, Inactive Panel, Head Jamb; Multi-Point Lock (Essve) - Pre 2000 No longer available.

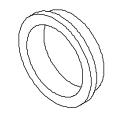


Corner Drive Sill Receptacle, Solid Brass; Multi-Point Lock (Essve) - Pre 2000 No longer available.

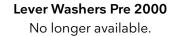


Sill Receptacle Gasket; Multi-Point Lock No longer available.



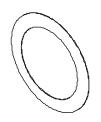


Astragal Strike Latch; Multi-Point Lock (Essve) - Pre 2000 No longer available.





Lever Spacers Pre 2000 No longer available.



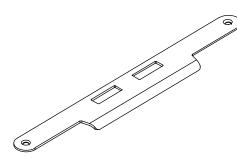
Lever Shims Pre 2000 No longer available.

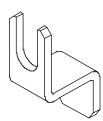
Dummy Lever Cams Pre 2000 No longer available.



Snap Rings Pre 2000 No longer available.

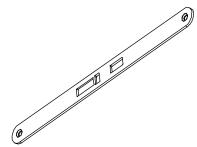




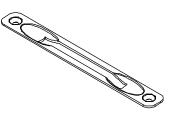


Inactive Panel Flush Bolt - 9/25/00 - 3/02 No longer available. Strike Plate, Panel - Mortise Lock or Multi-Point Lock 9/25/00 to 3/31/03 (Amerock) No longer available.

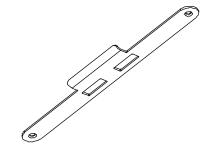
Stop clip with screws 9/25/00 to Present No longer available as individual part



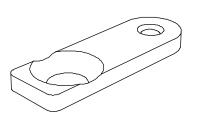
Cover Plate, Active Panel - Mortise Lock or Multi-Point Lock 1/17/00 to 3/31/03 (Amerock) No longer available.



Cover Plate for Flush Bolt No longer available.




Strike Plate, Inactive Panel - Mortise Lock or Multi-Point Lock - 9/25/00 - 3/31/03 (Amerock) No longer available.



Inactive Panel Backset Extension - Head or Foot Flush Bolt - 9/25/00 to Present No longer available. Strike Plate, Head Jamb or Sill - 9/25/2000 3/31/03 No longer available. Spindle - 4 3/16" - Pre 2000 No longer available.

When ordering replacement parts, specify:

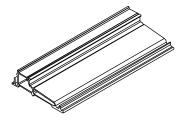
- 1. Original order/line number;
- 2. profile number;
- 3. size (call number or rough opening);
- 4. length;
- 5. handing;
- 6. finish.



Hydro-Optimizer, A1251

When ordering replacement parts, specify:

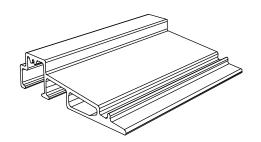
- 1. Original order/line number;
- 2. profile number;
- 3. size (call number or rough opening);
- 4. length;
- 5. handing/inswing or outswing;
- 6. finish.

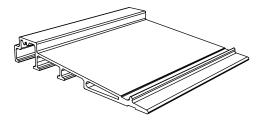






Ultrex Sill 6 9/16 Jambs, F257






Ultrex Sill 4 9/16 Jamb, F251 No longer available Ultrex Sill 6 9/16 Jambs, F253 No longer available

When ordering replacement parts, specify:

- 1. Original order/line number;
- 2. profile number;
- 3. rough opening;
- 4. handing;
 - a. on jamb parting stop specify right or left jamb (viewed from exterior)
- 5. length;
- 6. finish.



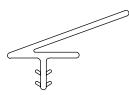
Stationary Panel Drip/Sill Spacer, V941



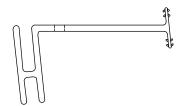
Panel Drip, V940



Panel Drip, V800



Sash Retainer, V026



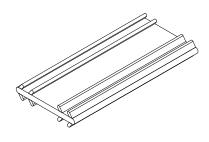
Sill Leveling Block, V027

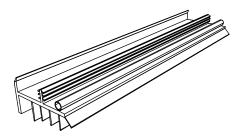
Connecting Barb

V803

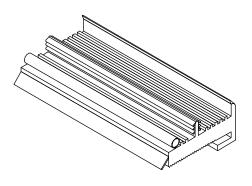
NOTE: Color may vary depending on current stock.

Length	PN
Specify Length	15812999





Sweep, V302



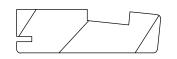
Stationary and Sidelite Leveling Block, V199 No longer available

W1455 First Mull Casing and Astragal

When ordering replacement parts, specify:

- 1. Original order number/line number;
- 2. profile number;
- 3. rough opening;
- 4. handing;
 - a. on jamb parting stop specify right or left jamb (viewed from exterior)
- 5. length;
- 6. finish.

NOTE: Replacement wood parts are supplied with connecting barb (where applicable).

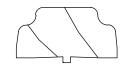


W6535 Jamb Parting Stop

W6554 Head Jamb Parting Stop



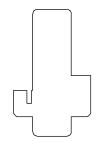
19/32<u>"</u> (15)



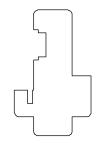
W7554 Astragal Cover



1 1/2"



Astragal, W7222 No longer available



Astragal (Multi-Point), W7219 No longer available



Stationary Head Jamb/Jamb and Astragal Filler, W6040 No longer available Stationary Head Jamb/Jamb Spacer, W6220 No longer available

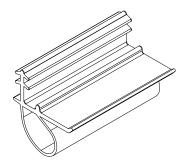


Stationary Jamb Filler (Multi-panel), W7235 No longer available

Inactive Panel Stile Center

V780

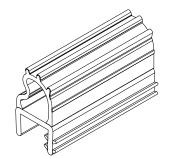
Length	Color	PN
150"	Beige	15174090
	Black	15174098



Flex-Bulb Weather Strip, Sill

V794

Length	Color	PN
92 3/4"	Beige	15180780
164 3/4"	Beige	15180796
164 3/4"	Black	15180799

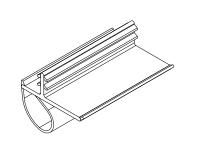


Offset Bulb Weather Strip

V796

Parting Stop, Frame, Mull Casing, Transom and Astragal

Length	Color	PN
75 43/64"	Beige	15170866
75 45/04	Black	15170867
104 7/8"	Beige	15170090
104 7/8	Black	15170091
115 41/64"	Beige	15170810
115 41/04	Black	15170811
189 11/16"	Beige	15173298
107 11/10	Black	15173398



Dust Block/Pile Jamb or Panel

1" x 1/8" x 3/4", adhesive backed

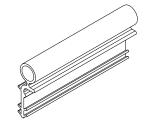
Color	PN
Gray	19061221



Weather Strip, Stile

V020

Length	Color	PN
95 9/16"	Beige	11197980

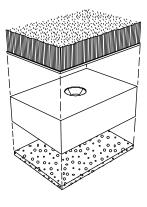


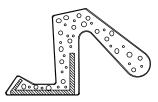
Weather Strip, Frame

V017

Length	Color	PN
164 5/32"	Beige	11197596







Foam Weather Strip, Frame V650 No longer available.

Sill Dust Block Assembly No longer available.

2021-06-28

When ordering replacement panels, specify:

NOTE: Weather strip is included with all panels (where applicable).

- 1. OM of panel (NOTE: OM of panel does not include astragal, mull casing);
- 2. template required for Ultimate Arch Top French door panel prior to 7/14/03
- 3. Active, Inactive or Stationary;
 - a. Active specify no lock (no bore), bore for passage latch/dead bolt, singlepoint mortise lock or multi-point lock.
 - b. Inactive specify head or foot bolts or multi-point lock.
 - c. Stationary specify configuration and/or mull casing (if applicable).
 - d. Panel style
- 4. Handing;
- 5. Glazing;
- 6. Finish;
- 7. Glazing bead profile
 - a. bevel
 - b. square.
 - Active panels include sweep and route for hinges.
 - Inactive panels include sweep, route for hinges, astragal and head and foot bolts.
 - Stationary panels include leveling block.

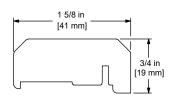


When ordering replacement parts, specify:

- 1. Original order/line number;
- 2. profile number;
- 3. length;
- 4. handing;
 - a. on jamb filler specify right or left jamb (viewed from exterior)
- 5. finish.

Usage dates:

5/98 to Present



Astragal, W7528



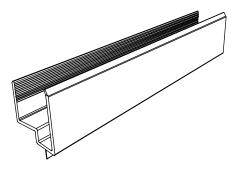
Stationary Panel Head Jamb Spacer, W6126

When ordering replacement parts, specify:

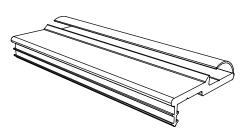
- 1. Original order/line number;
- 2. profile number;
- 3. length;
- 4. handing;
- 5. finish.

Usage dates:

5/98 to Present



Bottom Rail Filler, V200



Astragal Base/Weather Strip, V822 - Beige

Handle Package, Solid Brass

Includes:

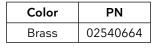
- 1 Interior locking handle assembly (A) with rose
- 1 Exterior handle (B) with rose
- 1 Strike (C)

ΡN

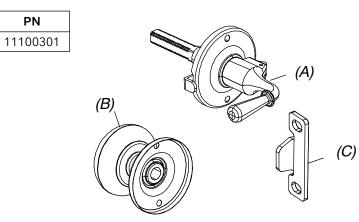
- 4 #5 x 5/8" Phillips oval head wood screws (handle)
- 2 #8 x 5/8" pan head wood screws (strike)

Thimble

Head Bolt Receiver



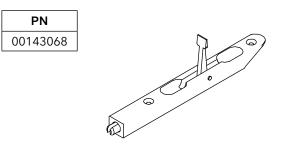




Head or Foot Bolt, Solid Brass

Includes:

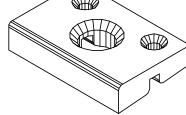
1 - Bolt Assembly



6 9/16" Sill Strike

Foot Bolt receiver - specify prep for combination



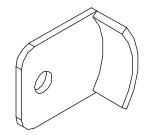


Keeper, Storm Insert

Usage dates:

5/98 to Present

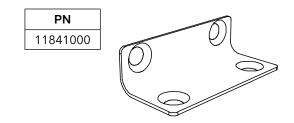




Stationary Panel Bracket

Includes:

- 1 Stationary panel bracket
- 4 #7 x 3/4" Phillips flat head wood screws



Drip Cap, Storm Insert

Usage dates:

V795

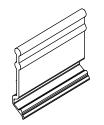
5/98 to Present

Length	Color	PN
144"	Beige	NA
144	Black	15646069

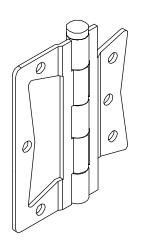




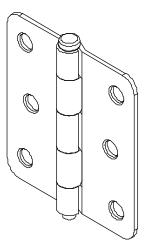
Leaf Spring, Screen Insert Usage dates: 5/98 to Present No longer available



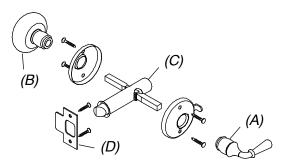
Finger Pull, Screen Insert Usage dates: 5/98 to Present No longer available



Surface Mount Hinge Pair, Solid Brass No longer available



Hinge, Solid Brass No longer available



Handle Set, Solid Brass No longer available